
## Ways Things Move







## Copyright © by Harcourt, Inc.

All rights reserved. No part of this publication may be reproduced or transmitted in any form or by any means, electronic or mechanical, including photocopy, recording, or any information storage and retrieval system, without permission in writing from the publisher.

Requests for permission to make copies of any part of the work should be addressed to School Permissions and Copyrights, Harcourt, Inc., 6277 Sea Harbor Drive, Orlando, FL 32887-6777. Fax: 407-345-2418.

HARCOURT and the Harcourt Logo are registered trademarks of Harcourt, Inc., registered in the United States of America and/or other jurisdictions.

Printed in the United States of America

ISBN 978-0-15-365319-3 ISBN 0-15-365319-1

1 2 3 4 5 6 7 8 9 10 179 16 15 14 13 12 11 10 09 08 07



Visit The Learning Site!




ways things move




**■** straight








zigzag



curved



## **■ School Home Connection**

Ask your child to tell about things that move in different ways. Have your child draw pictures that show the different ways things can move.

## Hands-On Activity

Provide marbles and small toy building blocks. Have your child use the blocks to make a course for the marbles to travel. Help your child set up the course to demonstrate different ways the marble can move.

**GRADE K** 

BL Book 9

**WORD COUNT** 

16

**GENRE** 

**Expository Nonfiction** 

**LEVEL** 

See TG or go Online

GO online Harcourt Leveled Readers Online Database www.eharcourtschool.com

ISBN-13: 978-0-15-365319-3 ISBN-10: 0-15-365319-1





